ORIGINAL PAPER



Simulation model suggests that fire promotes lodgepole pine (*Pinus contorta*) invasion in Patagonia

Kimberley T. Davis () · Bruce D. Maxwell · Paul Caplat · Aníbal Pauchard · Martin A. Nuñez

Received: 6 September 2018/Accepted: 19 March 2019 © Springer Nature Switzerland AG 2019

Abstract To best understand plant invasions and predict unexpected outcomes it is necessary to integrate information on disturbance, the local environment, and demography. Disturbance by fire has been shown to promote invasions worldwide, but precise interactions between fire, native and invading species remain unclear. Indeed, trade-offs exist between fire-induced mortality of seed sources and increased establishment, driving invasion outcomes. A positive feedback between lodgepole pine (*Pinus contorta*) invasions and fire has been identified but only above a certain pine density. Above this threshold, fire resulted in increased pine dominance at the plot level, however below this threshold establishment rates did not

Electronic supplementary material The online version of this article (https://doi.org/10.1007/s10530-019-01975-1) contains supplementary material, which is available to authorized users.

K. T. Davis (⊠)
Department of Ecosystem and Conservation Sciences, University of Montana, 32 Campus Dr., Missoula, MT 59812, USA
e-mail: Kimberley.Davis@umontana.edu

B. D. Maxwell

Land Resources and Environmental Sciences Department, Montana State University, Bozeman, MT 59717, USA

P. Caplat

Institute for Global Food Security, School of Biological Sciences, Queen's University Belfast, Belfast, Northern Ireland, UK change. We used a spatially explicit invasion simulation model modified to include fire to explore the implications of these complex interactions between pine invasions and fire. We asked if fire promoted P. contorta invasion across a Patagonian steppe site and if this depended on the age of the invasion when it burned. Our simulations indicated that, although fire was not necessary to initiate invasion, fire in communities where pine invasions were at least 10 years old resulted in increased spatial extent and maximum invasion density compared to unburned simulations. Fire through younger invasions did not alter the progression of the invasion compared to unburned simulations. Pine invasions should be managed before they reach an advanced stage where positive feedbacks between fire and pine invasion could lead to dramatic increases in invasion rate.

A. Pauchard

Laboratorio de Invasiones Biológicas (LIB), Facultad de Ciencias Forestales, Universidad de Concepción, Casilla 160-C, Concepción, Chile

A. Pauchard

Institute of Ecology and Biodiversity (IEB), Las Palmeras 3425, Casilla 653, Santiago, Chile

M. A. Nuñez

Grupo de Ecología de Invasiones, INIBIOMA, CONICET, Universidad Nacional del Comahue, Quintral 1250, CP 8400 San Carlos de Bariloche, Argentina **Keywords** Biological invasion · Fire · *Pinus* · Positive feedback · Simulation model · Tree invasion

Introduction

Plant invasions that have the capacity to alter fire regimes and create positive feedbacks with fire have the potential to cause significant impacts on native ecosystems (Mack and D'Antonio 1998; Brooks et al. 2004; Gaertner et al. 2014). Although many studies have examined how invasive plants alter fire regimes (e.g. van Wilgen and Richardson 1985; Rossiter et al. 2003; Pauchard et al. 2008; Balch et al. 2013), few have integrated information on invasion-fire feedbacks to study the effects of these complex interactions on invasion extent. Integrating feedbacks and population dynamics is necessary to determine how fire across a landscape will alter invasion spread and consequently invasion impacts on native communities.

Disturbance is widely believed to increase invasion success for many plant species by creating an invasion window with increased resource availability (Johnstone 1986; Sher and Hyatt 1999; Davis et al. 2000). For pine species (genus Pinus) introduced to the Southern Hemisphere, invasion is often correlated with human-caused or natural disturbances (Richardson and Bond 1991; Richardson et al. 1994). In particular, fire has been found to promote the invasion of Pinus radiata, P. pinaster, and P. halepensis into South African fynbos (Richardson and Cowling 1992) and P. halepensis into the Argentine Pampas grasslands (Zalba et al. 2008). Additionally, areas dominated by tall shrubs that are generally resistant to invasion by Pinus contorta (Taylor et al. 2016a) were significantly more vulnerable after fire (Taylor et al. 2017). Other studies suggest that when disturbance is more likely in invaded than uninvaded areas it may actually decrease the likelihood of further invasion, due to tradeoffs between increased invader habitat quality in disturbed areas and disturbance-induced invader mortality (Buckley et al. 2007). Therefore, it is necessary to consider both the negative and positive effects of disturbance on invasion when predicting landscape-level changes in invasion as a result of disturbance. Examining these interactions may be best achieved through simulation modeling (Higgins et al. 1996). Several invasion simulation models have incorporated disturbance into their simulations and found that the effects of disturbance on invasion depends on the vegetation type and the disturbance regime (e.g. Higgins and Richardson 1998; Pausas et al. 2006; Stevens and Beckage 2009; Shackelford et al. 2013). Such modeling efforts have also shown that including feedbacks between fire and vegetation in models can lead to abrupt non-linear state changes (Stevens and Beckage 2009).

Invasive pine species introduced to the Southern Hemisphere are thought to create a positive feedback with fire whereby they alter some aspect of the fire regime which then promotes their own success over native plants (Veblen et al. 2011). Recent work has shown that one of the commonly invading pine species, Pinus contorta, alters fuel loads and structure compared to uninvaded communities and that this likely increases fire spread and severity (Cóbar-Carranza et al. 2014; Taylor et al. 2017; Paritsis et al. 2018). The effect of disturbance on invasion success varies when the likelihood of disturbance differs between uninvaded and invaded areas (Buckley et al. 2007), as is the case for P. contorta invasions into previously fuel-limited steppe systems (Veblen et al. 2011; Paritsis et al. 2013). Pinus contorta experiences high levels of fire-induced mortality (Baker 2009), and it recovers rapidly following fire in its native range in western North America (e.g. Turner et al. 1997; Pierce and Taylor 2011; Kemp et al. 2016). However, we have found that in the introduced range, fire only promotes P. contorta establishment when the invasion density prior to the fire was high (Taylor et al. 2017). In other words, a positive feedback between pine invasions and fire is likely to form above an invasion density threshold (Taylor et al. 2017).

Given the potential for *P. contorta* to alter fire behavior in invaded systems and to respond differently to fire depending on pre-fire invasion density, it is unknown how fire will affect invasion success across a site. For example, although fire through a dense invasion will increase the quality of the seedbed and the rate of pine establishment, it may also destroy a large part of the invasion seed source. Given the threshold effect we found, we may expect that fires through a young, low density invasion would reduce post-fire invasion rates, whereas fire through an older, high density invasion would increase invasion rates. Additionally, the invasion threshold at which a positive feedback forms with fire likely depends on the native vegetation. To explore the interactions between *P. contorta* invasions and fire we created a spatially explicit invasion-fire simulation model. This study aims to answer two questions through simulations with the invasion-fire model. First, will fire through an invaded system promote further invasion and does this depend on the age of the invasion when it burns? Second, will changes in the invasion density threshold that results in increased post-fire *P. contorta* establishment alter invasion density and extent?

We hypothesized that fire early in an invasion would reduce *P. contorta* occupied cells (invasion extent) and mean densities by killing invading trees but not promoting high post-fire establishment rates (due to low pre-fire invasion densities and reproductive output). We expected that fire through older invasions (> 10 years, mainly reproductive trees) would result in higher invasion densities, but reduced spatial extent in the short term.

Methods

Study species

Pinus contorta is native to western North America where its range extends from Yukon Territory, Canada (64°N) to Baja California, Mexico (31°N) (Lotan and Critchfield 1990). It is a is a shade-intolerant and fastgrowing tree species that first reproduces at 3-15 years and produces small seeds capable of long-distance wind dispersal (Richardson et al. 1994; Despain 2001; Ledgard 2001). There are four varieties of P. contorta in its native range that vary morphologically and in their level of serotiny, although serotiny also varies widely within and between populations of the same variety (Lotan and Critchfield 1990). For example, P. contorta var. latifolia generally has higher levels of serotiny than other varieties but the percent of serotinous trees per stand still varies from 0 to 100 (Turner et al. 1997; Harvey et al. 2016). P. contorta is an obligate seeder with thin bark that experiences high levels of fire-induced mortality (Baker 2009). Stands with high levels of serotiny tend to regenerate with the highest density following fire (Turner et al. 1997). However, even non-serotinous P. contorta can regenerate abundantly following fire (Pierce and Taylor 2011; Harvey et al. 2016), likely because *P. contorta* germinates best on bare mineral soil, is a prolific seed producer, exhibits high germination and establishment rates, and benefits from reduced competition with herbaceous species and lower canopy cover following fire (Lotan and Critchfield 1990; Despain 2001; Ledgard 2001). Most *P. contorta* seed germinates in the first year and seeds are likely not viable in the seedbank beyond three to four years (Ledgard 2001).

Study site

Our model simulates a well-studied site in Coyhaique Alto, Chile (CA) (Langdon et al. 2010; Taylor et al. 2016a). CA is a Patagonian steppe site with a cold dry climate dominated by Festuca sp. and cushion plants such as Baccharis sp., Mullinum sp., and Acaena sp. Pine plantations (P. contorta and P. ponderosa) were planted in this area in the late 1980s and P. contorta but not P. ponderosa has invaded the surrounding native vegetation (Langdon et al. 2010; Taylor et al. 2016a). It is unclear which variety of *P. contorta* was planted at this site, but we did not observe serotinous cones on any P. contorta individuals. The probability of fire in similar Patagonian steppe sites is low due to limited fuel continuity, however historically there has been anthropogenic burning in the region (Paritsis et al. 2013).

Simulation model

We created a spatially explicit cellular automata simulation model in the modeling environment Netlogo (Wilensky 1999) based on the general tree invasion model created by Caplat et al. (2014; Fig. 1). We adapted the tree dynamics of the Caplat et al. (2014) model so that the demographic and dispersal characteristics matched observations for P. contorta (Table 1). We also added fire to the model as described below (Table 2). The dimensions of the modeled landscape (CA) were 1800 m by 1430 m, divided into 10 m \times 10 m cells. Simulations ran for 35 years. When run without fire to simulate actual conditions at CA, the model performed well compared to field data collected in 275 10 \times 10 m plots in 2012 (Taylor et al. 2016a) and 289 10 \times 10 m plots in 2014 (Davis unpublished data; Table 3). Mean observed (in 2014) and simulated (30 model runs) P. contorta density was 11 and 12.9 trees per 100 m² respectively.

 Table 1
 Model demographic parameters and their sources

Parameter	Value	Description and source		
Plantation density	15 trees per 100 m ²	Pauchard communication with forestry company that owns plantation		
Dispersal	Alpha = 3.5; beta = 0.0035; c = 50; pLDD = 0.1	Alpha, beta, c are dispersal parameters and pLDD is probability of long distance dispersal (LDD). Sensitivity analysis described in methods		
pEst	0.01	Probability of establishment (Langdon 2011)		
pEst in NOAN	0.1*pEst	pEst in N. antarctica (NOAN) plots (Taylor et al. 2016a)		
S ₁₂	0.9	Survival year 1-2; Pauchard unpublished data		
S ₂₃ , S ₃₄ , S ₄₅ , S ₅₆	0.97	Survival year 2-3 up to survival year 5-6; Pauchard unpublished data		
S ₆₇ , S ₇₈ , S ₈₉ , S _{9A} , S _{AA}	0.99	Survival year 6-7 up to adult survival; Pauchard unpublished data		
Seedbank survival	0.2	Proportion of seeds surviving each year (Ledgard 2004)		
Seed predation	0.03	Proportion of seeds removed by predators; Davis unpublished data		
Cones per adult tree	Mean: 38; sd: 20	Cones per adult tree (mean and standard deviation; Taylor et al. 2016a)		
P _{repro}	0.28	Probability a subadult (ages 5-9) has cones in given year (Taylor et al. 2016a)		
Cones per subadult tree	Mean: 9.5; sd: 8	Cones per subadult tree (mean and standard deviation; Taylor et al. 2016a)		
f _{A,} f _{SA}	Cones \times 20	Seeds per cone for adult and subadult trees; Davis unpublished data		

Tree dynamics

The model is composed of a grid where each cell is a cellular-automaton and population dynamics occur within the cell. Each cell was assigned a vegetation type (steppe, Nothofagus antarctica, or P. contorta plantation) based on a map previously created at CA (Langdon et al. 2010; Taylor et al. 2016a). The plantation started with 15 three-year-old P. contorta per cell. Cells outside of the plantation contained no P. contorta at time zero. At each time step (annual) we calculated the number of trees in each individual age class, from the seedbank through 9 years old, within each cell (10 m \times 10 m; see Table 1 for all demographic parameters and their sources). Once trees reached the age of 10 years, they were added to the adult stage class and the total number of adults was tracked. Demographic parameters driving population dynamics were derived from emergence experiments (Langdon 2011), 5 years of monitoring all P. contorta individuals in 3 hectares at the Coyhaique Alto site (Pauchard unpublished data). and а large observational data set from the site (Taylor et al. 2016a). Emergence was lowered by 90% in cells in which *N. antarctica* was present, based on the extremely low levels of invasion observed in this vegetation type despite its proximity to the plantation (Taylor et al. 2016a). Emergence and survival were also subject to density dependence based on our data and supported by the lack of *P. contorta* regeneration observed beneath *P. contorta* canopies elsewhere in the introduced range (Howell and McAlpine 2016).

Seed production was calculated separately for adult trees (age 10 and older) and for trees between the ages of 5 and 9 (hereafter subadults) based on field observations (Table 1). Seed production was determined separately for each cell by drawing a random number of cones per tree from the measured distribution at the Coyhaique Alto site (Taylor et al. 2016a) and multiplying by 20 seeds per cone (Davis unpublished data). For subadults, it was first determined if they were reproductive in a given year or not, based on the proportion of subadults that contained cones in each sampling year at CA; then, the number of cones

Parameter	Value	Description and source		
Invasion density threshold (<i>P. contorta</i> per 100 m ²)	5, 10, 15	Pre-fire density above which <i>P. contorta</i> establishment is increased post-fire for 3 years. Taylor et al. (2017)		
Post-fire establishment in plots above invasion density threshold	0.043 for 3 years post-fire	Taylor et al. (2017)		
Post-fire establishment in <i>N. antarctica</i> plots	pEst (0.01) for first 5 years post-fire	Same as steppe plots because fire reduces competition with <i>N. antarctica</i> until it recovers (Burns 1993)		
Seedbank (sb) response to fire	$Sb = sb \times 0.5$ if maximum tree age > 15 years Sb = sb otherwise	Taylor et al. (2017), Knapp and Anderson (1980)		
Probability fire spread in <i>P. contorta</i>	If density > 40 or oldest tree > 10 years spread prob. = 0.8 Otherwise = spread in that vegetation type (steppe or <i>N. antarctica</i>)	Taylor et al. (2017)		
Probability fire spread in N. antarctica	0.61	Paritsis et al. (2013)		
Probability fire spread in <i>N</i> . <i>antarctica</i> with steppe neighbors	0.71	Higher probably of burning due to drying effect of edge with steppe		
Probability fire spread in <i>N</i> . <i>antarctica</i> with <i>P</i> . <i>contorta</i> neighbors older than 10 years	0.71	Higher probably of burning when next to mature lodgepole		
Probability fire spread in steppe	0.3	Paritsis et al. (2013), Taylor et al. (2017)		

Table 3 Observed (Taylor et al. 2016a) and simulated (30 runs, no fire) pine invasion metrics for the Coyhaique Alto site

	Observed	Observed	Simulation	
	2012	2014	Mean	SD
Plantation age (yr)	24	26	26	_
Mean density of pine-occupied cells	10.1	11.0	12.86	0.10
Mean adult pine density in cells with adults	-	5.0	4.88	0.08
Farthest invaded cell (m from plantation)	901	901	459.02	18.83
Mean density in Nothofagus cells occupied by at least one P. contorta	1.6	2.0	2.24	0.22
Maximum P. contorta density	83	67	36.43	1.68
Mean pine density occupied plots 0-100 m	28.1	19.9	22.29	0.15
Mean pine density occupied plots 100-200 m	16.6	25.2	10.79	0.13
Mean pine density occupied plots 200-300 m	4.1	5.9	7.13	0.52
Mean pine density occupied plots 300-400 m	3.6	4.9	4.02	0.45
Mean pine density occupied plots 400-500 m	1.8	2.8	1.31	0.24

For the simulation the mean and the standard deviation (SD) from the 30 runs for each invasion metric is shown. Densities are in units of trees per 100 m². "Occupied plots 0–100 m" refers to plots with at least one *P. contorta* individual at distances of 0–100 m from the plantation edge

per tree was drawn from the sampled distribution for subadults.

Seeds were dispersed from a cell based on two exponential functions, one for normal dispersal and one for long distance dispersal (Higgins and Cain 2002; Caplat et al. 2008). Each seed had a probability P_{LDD} of being dispersed by the long-distance dispersal function. The majority of seeds were dispersed within 100 meters of the parent tree (Ledgard 2001). We included a separate function for long distance dispersal in the model because long distance dispersal of up to 40 km has been found for P. contorta (Ledgard 2001), a simple exponential model does not capture this long distance dispersal (Nathan and Muller-Landau 2000), and long distance dispersal is important in explaining plant invasions and range expansions (Shigesada et al. 1995; Higgins and Richardson 1999). CA experiences consistent strong winds and frequent wind events, suggesting that long distance dispersal is important at this site. Our dispersal kernel allowed occasional long-distance dispersal farther than 1 km, although the majority of our long-distance dispersal occurred between 200 and 600 m from the parent tree. The appropriate parameters for the dispersal functions were determined with a sensitivity analysis that compared the resulting invasion metrics (mean invasion density, maximum invasion density, and mean density at different distances from the plantation edge) to known values sampled at CA (Taylor et al. 2016a). Although we captured mean densities and densities at each distance fairly well, we were less successful in capturing the rare long-distance events that led to establishment of lone trees farther than 500 m from the plantation edge (Table 3).

Fire dynamics

A maximum of one fire per simulation occurred and was started in the same cell for each simulation. Given our simulation time of 35 years it is unlikely that more than one fire would burn our study site. Fire spread probabilistically to surrounding cells (Fig. 1) and continued to spread until no new cells were ignited (Perry et al. 2012, 2015). The size of the fires was not fixed but emerged as a function of fire-vegetation-invasion feedbacks. Probability of spread between cells depended on the vegetation type in each cell and was based on the literature for native vegetation (*Nothofagus antarctica* and steppe; Paritsis et al.

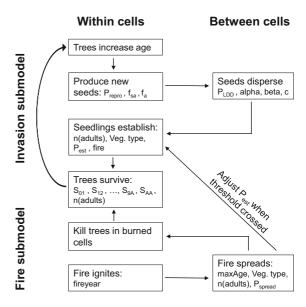


Fig. 1 Diagram of the model flow. Abbreviations are explained in Tables 1 and 2, except n (adults) which signifies the number of adults in a cell. This variable affects establishment and survival at some stages through density dependence. Veg. type is vegetation type of the cell (steppe, *Nothofagus antarctica*, or pine plantation)

2013) and prior measurements of fuel loads and bareground with different levels of *P. contorta* invasion at CA for invaded cells (Table 2; Taylor et al. 2017). We did not include the effects of topography or wind on fire spread. Given the flat nature of our study site, we do not expect that excluding topography greatly influenced fire spread, however the lack of wind effects in the model could result in smaller fires than might naturally occur.

All P. contorta individuals were killed in burned cells (Baker 2009). Nothofagus antarctica generally survives and resprouts following fire (Burns 1993). After fire, the probability of *P. contorta* establishment increased in N. antarctica cells to match the level in the steppe for five years, after which point competition from resprouting N. antarctica would likely prevent high P. contorta establishment (Burns 1993). Pinus contorta generally establishes well post-fire in its native range (e.g. Turner et al. 1997; Kemp et al. 2016), even where it is not serotinous (e.g. Pierce and Taylor 2011). However, a steppe site in Northern Patagonia showed high post-fire densities only in plots with older, dense pre-fire invasions (Taylor et al. 2017). Given that those P. contorta populations (and those at Coyhaique Alto) are not serontinous, we presume the increase in establishment was due to reduced competition with native plants (Taylor et al. 2016b) and enhanced seed bed conditions due to higher fire severity in highly invaded plots (Taylor et al. 2017; Paritsis et al. 2018). Based on these observations that (1) native vegetation seemed to recover and become dominant where pre-fire densities of P. contorta were low, and (2) invasion was enhanced when pre-fire pine densities were high, we increased post-fire P. contorta establishment in model cells that had a pre-fire invasion density of subadult and adult P contorta greater than a threshold value (Taylor et al. 2017). We found that 10 trees per 100 m^2 was the threshold density at a site in Northern Patagonia (Taylor et al. 2017) but we varied the value in the model simulations as described below. The elevated establishment rate in the model, based on preand post-fire densities in a steppe site in Northern Patagonia (Taylor et al. 2017), persisted for three years post-fire. We also reduced the seedbank by 50% in model cells with maximum P. contorta age of \geq 15 years based on modeled soil temperatures during fire in different age invasions (Taylor et al. 2017) and the known temperature tolerances of P. contorta seeds (Knapp and Anderson 1980).

Model scenarios and statistical analysis

To test the effects of fire at different stages of invasion on invasion density and spread, we ran simulations with a single fire ignition for each simulation at fiveyear intervals (no fire, fire in year 5, year 10, year 15, and year 20). We crossed this fire year treatment with an invasion threshold treatment. We estimated the invasion threshold that increased rates of post-fire P. *contorta* establishment was 10 trees per 100 m² at a shrub steppe site in Argentinian Patagonia (Taylor et al. 2017). We assessed the effect of changing the P. contorta density threshold on invasion density and extent by including simulations with the invasion threshold set at 5, 10, or 15 trees per 100 m². We included an invasion threshold treatment because we expect that this threshold may vary by site. Adjusting fire year and invasion threshold left us with a total of 15 treatment combinations (5 fire year levels \times 3 threshold levels). We ran simulations for 35 years with 100 replicates for each treatment combination (1,500 model runs). We recorded outputs at the end of 35 simulation years for each scenario. Model output included number of burned cells, number of pineoccupied cells, mean pine density in pine-occupied cells, maximum pine density, and maximum distance from the plantation to an invaded cell.

To better explain patterns that emerged from the initial model runs, we also ran the model with each fire year and threshold treatment combination for 35 years and obtained output for each year so that we could determine changes in pine density and number of cells occupied by pine over time. This process was replicated 12 times for each treatment combination.

Model output was analyzed in R (R Core Team 2017) with generalized linear models with fire year and pre-fire invasion density threshold as the explanatory variables and the output as the response. Where necessary (e.g., for number of pine-occupied cells, maximum pine density), a Poisson error distribution fit with quasi-likelihood was used for the models. To examine trends over time we used generalized additive mixed models to model mean and maximum pine density, pine-occupied cells and maximum distance from a plantation as a function of the threshold value and the interaction between year and fire year, with model simulation (run) as a random effect. When necessary (e.g., for number of pine-occupied cells, maximum pine density) we used a Poisson error distribution.

Results

Burned area

Fires that burned in simulation year 5 remained small (< 2000 cells; Fig. 2) due to the low fuel loads associated with low density pine invasions. Fires in year 10 or 15 had a trimodal distribution with some fires remaining extremely small, while others entered the pine plantation and/or flammable *Nothofagus antarctica* stands and grew large (> 2000 cells; Fig. 2). All fires in year 20 became much larger (> 4000 cells) than the fires in year 5 (Fig. 2) due to the presence of large, connected areas of fuel resulting from the high-density of *P. contorta*.

Effect of fire year and invasion density threshold on invasion

Overall, the fire year caused significant differences in *P. contorta* invasion response metrics (Fig. 3). In

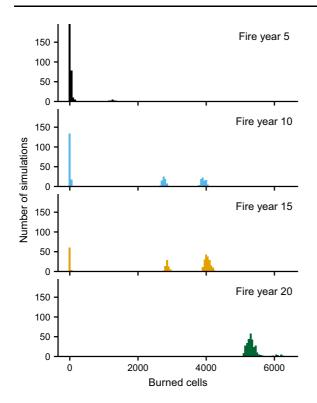


Fig. 2 Frequency of fire size (number of burned cells) by fire year treatment (unburned and burned in years 5, 10, 15, or 20 of the invasion) during *P. contorta* simulated invasion. The number of simulations run for each fire year treatment was constant (300)

general, fires that occurred late in invasion had the most impact on invasion metrics, causing increases in pine occupancy, maximum pine density, and distance from plantation. Contrary to our expectations, invasion parameters did not decline compared to unburned simulations when fire burned early in the invasion (fire year 5; Fig. 3); fuels were insufficient to carry the fire (Fig. 2) and small fires had little effect on *P. contorta* mortality. Differences in the pre-fire invasion density threshold that resulted in increased *P. contorta* establishment post-fire were less important than fire year in explaining invasion density and extent.

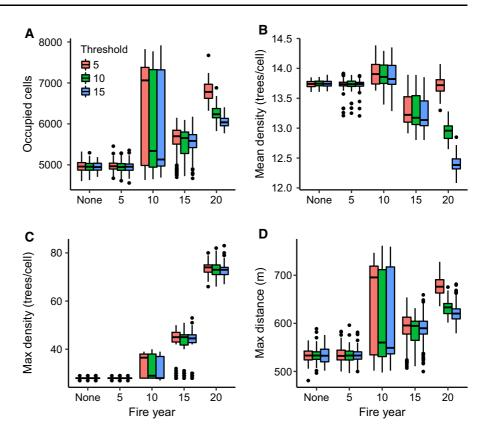
Specifically, fire year, threshold, and their interaction were significant predictors of pine-occupied cells ($\chi^2 = 1656.14$, df = 4, P < 0.001; $\chi^2 = 39.8$, df = 2, P < 0.001; and $\chi^2 = 54.49$, df = 8, P < 0.001 respectively), mean pine density of pine-occupied cells ($F_{4,1485} = 1307.3$, P < 0.001; $F_{2,1485} = 320.6$, P < 0.001; and $F_{8,1485} = 276.9$, P < 0.001 respectively), and maximum distance of a pine-occupied cell from the plantation ($F_{4,1485} = 362.2$, P < 0.001;

 $F_{2,1485} = 16.4,$ P < 0.001; $F_{8,1485} = 7.1$, and P < 0.001 respectively) after 35 simulation years (Fig. 3). While the number of pine-occupied cells and maximum distance from plantation both increased with increasing fire year, mean density declined. Different pre-fire invasion density thresholds only resulted in different post-fire invasion rates when the fire burned at later invasion stages (Fig. 3). Maximum pine density increased with increasing fire year $(\chi^2 = 24125.8, df = 4, P < 0.001;$ Fig. 3), but was not related to invasion density threshold or the interaction between threshold and fire year ($\chi^2 = 2.7$, df = 2, P = 0.25; and $\chi^2 = 5.5$, df = 8, P = 0.70, respectively). The large variability in invasion responses for simulations with fires in year 10 (Fig. 3) can be explained by the size of the fire, with more pine-occupied cells and greater maximum distance from the plantation in the simulations with larger fires (Supplemental information Fig. S1).

Invasion trends over time

The trends over time for all responses (pine-occupied cells, mean pine density, maximum pine density, and maximum distance to plantation) differed between the unburned simulations and those burned in years 10, 15, and 20 (P < 0.001 for all comparisons); however, trends over time did not differ between unburned and burned in year 5 (P > 0.05 for all responses; Fig. 4). Mean pine density was the only response variable where the invasion density threshold was significant: lower mean densities occurred in simulations with a threshold of 15 than in those with a threshold of 5 (P < 0.001).

In all treatment combinations, the number of pineoccupied cells jumped significantly in year 8 when the plantation trees matured and increased seed production (Fig. 4). The unburned and fire year 5 simulations indicated that pine-occupied cells and maximum distance to plantation increased steadily after year 8. With fires in years 10, 15 and 20, pine-occupied cells briefly declined the year following fire (Fig. 4). In simulations with fire in years 10 and 15, some runs showed that the fire grew large whereas in others fire size remained small. In runs where the number of burned cells was large, a large jump in pine-occupied cells and maximum distance to plantation occurred as soon as the post-fire cohort became mature and started dispersing seeds (Fig. 4). All fires burned in year 20 Fig. 3 Simulation results for a number of P. contorta occupied cells; b mean pine density in occupied cells (100 m^2) ; **c** maximum pine density (trees per 100 m²); and d maximum distance of a pine-invaded cell from the plantation for the five fire year treatments (unburned and burned in years 5, 10, 15, or 20 of the invasion). Number of pine-occupied cells and their densities exclude cells in the plantation. Colors show three different threshold densities for P. contorta (number of trees per 100 m² cell) prior to fire. Exceeding these threshold densities was required to increase P. contorta establishment postfire



became large, due to more continuous pine fuels, and the number of pine-occupied cells and the maximum distance to plantation increased when the post-fire cohort matured (Fig. 4). In all cases, in the years that the number of pine-occupied cells and maximum distance to plantation increased, mean density declined due to lower densities in the front of the invasion wave. Maximum densities peaked at simulation year 17 for the unburned and the fire years 5 simulations. For the other simulations (fire years 10, 15 and 20) the maximum density peaked 11 years after fire (Fig. 4) before declining due to the densitydependent feedback on establishment included in the model.

Discussion

To best understand the ecology of plant invasions and predict unexpected outcomes, it is necessary to integrate information on disturbance, the local environment, invasive plant traits, and demography (Higgins and Richardson 1998; Buckley et al. 2007; Stevens and Beckage 2009). The model developed in this study is unique in that it combined a mechanistic explanation for feedbacks (altered fuel loads and fire spread) with a population model (Gaertner et al. 2014) to examine the complexity and potential for non-intuitive outcomes resulting from the interaction between fire and pine invasions. Although fire was not necessary to initiate a *P. contorta* invasion, simulated fire through invasions that were at least 10 years old increased the spatial extent of pine and its maximum invasion density.

The age of the invasion when the fire occurred proved to be an important parameter, because it affected both the size of the fire and the ability of *P*. *contorta* to recruit successfully post-fire. The model suggests that the probability of an ignition becoming a large fire increases greatly in older invasions compared with uninvaded steppe sites. Empirical studies show that steppe vegetation is generally fuel limited (Paritsis et al. 2013; Taylor et al. 2017), and pine invasions increase the fuel loads (Taylor et al. 2017; Paritsis et al. 2018), likely resulting in more continuous fire spread. Once fuel levels are sufficient for fire

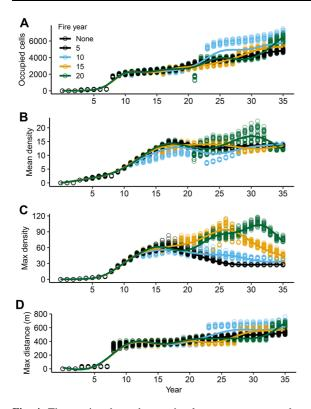


Fig. 4 Time series show changes in plot parameters over the course of the model simulation: **a** Change in *P. contorta* occupied cells; **b** mean density of pine-occupied cells: **c** maximum (max) pine density; and **d** maximum distance of an invaded cell from the plantation over simulation time. Densities are in units of trees per cell (100 m^2). Smooth lines are predicted trends from the GAMM model. There was no statistical difference in the relationship between year and occupied cells for the unburned and fire year 5 simulations so only one line is shown (black). Colored lines and points represent simulations burned in year 10 (blue), 15 (yellow), and 20 (green) of the invasion. Note that the line for fire year 10 does not appear to match the data because some points from fire year 10 simulations where fires remained small

to spread, the pine invasion is generally above the density threshold necessary to cause an increase in *P. contorta* establishment post-fire. This interaction sets up a positive feedback: older, dense invasions promote larger fires which in turn promote denser post-fire invasions that eventually spread more rapidly than invasions in unburned simulations. It is difficult to disentangle the effects of pine density and pine age, given that in the sites used to calibrate the model invasion age and density are strongly positively correlated. However, we would expect the feedback to be weaker where invasions are older but not dense

and thus less likely to influence fire behavior due to lower fuel loads. A similar positive feedback between flammable native shrubs and fire occurs in Patagonia (Mermoz et al. 2005), and increasing fire could promote further shifts from fire-sensitive *Nothofagus pumilio* forests to fire-prone shrublands (Paritsis et al. 2015). Flammable pine plantations (Paritsis et al. 2018), which are often located on the forest-steppe ecotone, and pine invasions, could exacerbate this positive fire feedback and further contribute to losses of fire sensitive *Nothofagus* species. The situation is particularly acute when plantations are placed adjacent to the fire-sensitive *Nothofagus pumilio* forest, as occurs frequently in the Chilean Aysén Region.

When disturbance is more likely in invaded areas than in uninvaded areas it was predicted that disturbance would decrease invasion rates (Buckley et al. 2007). In contrast, even though fires spread more readily through invaded than uninvaded areas in our simulations, fire increased invasion rates. We attribute this finding to several factors. First, the inherently patchy nature of fires ensures that some mature seed trees survive fires and promote recolonization of the burned area (Pierce and Taylor 2011). Second, P. contorta seeds can withstand high temperatures in the soil (Knapp and Anderson 1980; Cóbar-Carranza et al. 2015), and these temperatures generally exceed modeled soil temperatures in fire simulations that are based on fuel loads recorded at four sites with P. contorta invasions (Taylor et al. 2017). For that reason, rapid regeneration of pine could come from an in situ postfire seedbank (although P. contorta seeds generally only survive one to three years in the soil seedbank (Ledgard 2004)). Third, P. contorta reproduces at a young age, particularly in its introduced range (Taylor et al. 2016a). We found that invasion was only slowed for 5 years post-fire until a new cohort became reproductive. The post-fire cohort was denser than invasions in unburned simulations, allowing the invasion to proceed more quickly than in the unburned simulations.

In general, the benefits of disturbance for establishment rates outweighed the negative effects of disturbance on tree survival in our model experiment. However, the tradeoff between pine mortality and increased post-fire establishment rates can be seen by comparing the number of occupied cells when fire burned in year 10 versus year 20 (Figs. 3, S1). The highest number of pine occupied cells occurred when a large fire burned in year 10 (Fig. S1). These fires tended to be smaller than fires burned in year 20, thus the adult mortality rate was lower, but enough cells burned that had high invasion densities to also result in increased establishment rates at some locations on the landscape. Therefore, a slight effect of reducing the adult population that provides a seed source was observed. The fires in our simulation were fairly patchy leaving enough adults on the landscape to provide a seed source. We expect that where large patches of complete adult mortality occur, seed limitation may slow recolonization of the burned area as has been observed for non-serotinous populations of *P. contorta* in its native range (Harvey et al. 2016).

It has long been known that fire and other disturbances promote pine invasions, particularly for serotinous species (Richardson and Bond 1991; Richardson and Higgins 1998); however, it has also been recognized that the effects of disturbance are context specific (D'Antonio 2000). In the case of invasive species, disturbance must be understood in light of the native vegetation and disturbance regime as well as the plant traits of the invader (Higgins and Richardson 1998). We suggest that *P. contorta* invasion will be promoted by fire across much of the world, based on several factors: first, changing the pre-fire invasion pine density (threshold) necessary to promote establishment of pine after a fire had a minimal effect on model outcomes. Thus, even if critical levels of pine density vary by site, the response of pine invasion after fire will not show significant variation. Second, our intermediate threshold level (1000 trees/ha) was estimated from a site with fire-adapted species that readily resprout after fire (Nuñez and Raffaele 2007). We would expect the threshold to be even lower in sites with less fire-adapted vegetation (e.g., New Zealand, Perry et al. 2014) because reduced recovery of native vegetation after fire would decrease competition with pine seedlings. Additionally, sites with less fire-adapted vegetation are particularly vulnerable to human-induced changes in fire regimes (Perry et al. 2014; Whitlock et al. 2015). Third, P. contorta growth is slower at the Chilean Coyhaique Alto site than at other sites in Argentina and New Zealand where P. contorta is also currently invading (Taylor et al. 2016a). Thus, fuel accumulation with invasion is more rapid in these other sites suggesting that a positive feedback could form earlier in the invasion. Fourth, P. contorta individuals also have higher fecundity at a younger age at other sites in Argentina and New Zealand than at Coyhaique Alto (Taylor et al. 2016a). Therefore, the post-fire cohort of pine will become reproductive sooner and produce more seeds, promoting an even larger increase in post-fire invasion spread rates. Finally, the *P. contorta* at the study sites used to parameterize the model were not serotinous (Taylor et al. 2016a, 2017). We would expect *P. contorta* to be even more abundant following fire where there are serotinous individuals (Turner et al. 1997).

Our study site in Coyhaique Alto was relatively homogenous in terms of suitable habitat for P. contorta but in sites with more heterogeneous habitat, spread rates will depend on other factors, including density dependence (Pachepsky and Levine 2011) and background habitat suitability for establishment, survival, and reproduction. Furthermore, interactions with other invasive species that also respond positively to fire may reduce P. contorta establishment rates post-fire. For example, initial observations following a fire that burned dense P. contorta invasions in New Zealand suggest that abundant regrowth of several invasive European pasture grasses, and potentially post-fire climate conditions, may have limited P. contorta establishment in the first 3 years following fire (Davis unpublished data). Abiotic conditions may also affect feedbacks. For example, high densities of pines were found after fire in Northern Patagonia in wet but not dry sites (Raffaele et al. 2016). Thus, the potential for fire to promote pine invasions will likely depend strongly on the response of the dominant vegetation to fire, as well as other sitespecific factors such as climate.

The trends seen in pine-occupied cells and their density over time (Fig. 4) explained several patterns seen in the snapshot results from year 35 (Fig. 3). Mean density declined when the number of pineoccupied cells increased due to an increase in lowdensity cells at the invasion front. Density dependence caused the overall mean density to remain fairly constant between fire year treatments, after an initial brief increase in mean pine density post-fire in the later year burns. However, the maximum density was significantly higher in simulations with large fires. High maximum pine densities will likely result in strong declines in native plant cover and richness, which are both negatively correlated with P. contorta cover (Taylor et al. 2016b). Therefore, synergies between disturbance and invasion may accelerate impacts due to *P. contorta* invasion on native ecosystems.

Our modeling experiments indicate that high maximum densities of *P. contorta* after fire abruptly increased the number of pine-occupied cells and the maximum distance of invasion from plantations. This stepwise invasion process with rapid and nonlinear increases in spread rates contrasts with unburned and small fire (fire year 5 and some fire year 10) simulations where the increase in occupied cells was linear after the initial jump in year 8 (Fig. 4). Other studies have also found that feedbacks between tree invasions and fire led to nonlinear behavior (Stevens and Beckage 2009) and thus rapid increases in tree invasions may be expected in other systems that also have feedbacks between invasion and fire.

Our results highlight the necessity of managing pine invasions before they reach an advanced stage where positive feedbacks between fire and pine invasion could lead to dramatic increases in invasion rate. The increasing density and extent of post-fire pine will exacerbate non-fire driven invasion impacts, such as declines in native biodiversity (Ledgard and Paul 2008; Pawson et al. 2010; Taylor et al. 2016b), changes in soil microbial communities and nutrient cycling (Dehlin et al. 2008; Dickie et al. 2014), and altered hydrological regimes (Farley et al. 2005; Fernandez et al. 2009). Pine plantations in Patagonia became widespread beginning in the 1970s, while pine plantations were already widespread by that point in South Africa, Australia, and New Zealand (Simberloff et al. 2010). Therefore, many pine invasions across the Southern Hemisphere are likely at the stage where fire will promote invasion. Fires in the study region, and other parts of the Southern Hemisphere with introduced pines (South Africa, southeast Australia, and New Zealand), are predicted to increase in the future given climate trends and changes in land use (Veblen et al. 2008; Holz and Veblen 2011; Veblen et al. 2011; Moritz et al. 2012). Large fires in pine plantations in the study region (near Coyhaique, Chile in 2016) and in other regions invaded by P. contorta (Craigieburn, New Zealand in 2015) occurred during recent warmerthan-average summers, which underpins the need to seriously consider the potential impact of wildfires on pine plantations and invasions. While fire is not necessary to promote pine invasions, it could certainly increase the invasion rate and further complicate management efforts going into the future.

Acknowledgements KTD and BDM were funded by NSF-WildFIRE PIRE, OISE 09667472.

References

- Baker WL (2009) Fire ecology in rocky mountain landscapes. Island Press, Washington, DC
- Balch JK, Bradley BA, D'Antonio CM, Gomez-Dans J (2013) Introduced annual grass increases regional fire activity across the arid western USA (1980–2009). Glob Change Biol 19:173–183
- Brooks ML, D'Antonio CM, Richardson DM, Grace JB, Keeley JE, DiTomaso JM, Hobbs RJ, Pellant M, Pyke D (2004) Effects of invasive alien plants on fire regimes. Bioscience 54:677–688
- Buckley YM, Bolker BM, Rees M (2007) Disturbance, invasion and re-invasion: managing the weed-shaped hole in disturbed ecosystems. Ecol Lett 10:809–817
- Burns BR (1993) Fire-induced dynamics of *Araucaria araucana—Nothofagus antartica* forest in the Southern Andes. J Biogeogr 20:669–685
- Caplat P, Anand M, Bauch C (2008) Symmetric competition causes population oscillations in an individual-based model of forest dynamics. Ecol Model 211:491–500
- Caplat P, Hui C, Maxwell BD, Peltzer DA (2014) Cross-scale management strategies for optimal control of trees invading from source plantations. Biol Invasions 16:677–690
- Cóbar-Carranza AJ, García RA, Pauchard A, Peña E (2014) Effect of *Pinus contorta* invasion on forest fuel properties and its potential implications on the fire regime of *Araucaria araucana* and *Nothofagus antarctica* forests. Biol Invasions 16:2273–2291
- Cóbar-Carranza AJ, García RA, Pauchard A, Peña E (2015) Effects of high temperatures in the germination and seed survival of the invasive species *Pinus contorta* and two native species of South Chile. Bosque 36:53–60
- D'Antonio MC (2000) Fire, plant invasions, and global changes. In: Mooney HA, Hobbs RJ (eds) Invasive species in a changing world. Island Press, Washington, DC, pp 65–93
- Davis MA, Grime JP, Thompson K (2000) Fluctuating resources in plant communities: a general theory of invasibility. J Ecol 88:528–534
- Dehlin H, Peltzer DA, Allison VJ, Yeates GW, Nilsson MC, Wardle DA (2008) Tree seedling performance and belowground properties in stands of invasive and native tree species. NZ J Ecol 32:67–79
- Despain DG (2001) Dispersal ecology of lodgepole pine (*Pinus contorta* Dougl.) in its native environment as related to Swedish forestry. For Ecol Manag 141:59–68
- Dickie IA, St John MG, Yeates GW, Morse CW, Bonner KI, Orwin K, Peltzer DA (2014) Belowground legacies of *Pi-nus contorta* invasion and removal result in multiple mechanisms of invasional meltdown. AoB Plants 6:plu056
- Farley KA, Jobbagy EG, Jackson RB (2005) Effects of afforestation on water yield: a global synthesis with implications for policy. Glob Change Biol 11:1565–1576
- Fernandez ME, Gyenge J, Schlichter T (2009) Water flux and canopy conductance of natural versus planted forests in Patagonia, South America. Trees 23:415–427

- Gaertner M, Biggs R, Te Beest M, Hui C, Molofsky J, Richardson DM (2014) Invasive plants as drivers of regime shifts: identifying high-priority invaders that alter feedback relationships. Divers Distrib 20:733–744
- Harvey BJ, Donato DC, Turner MG (2016) High and dry: postfire tree seedling establishment in subalpine forests decreases with post-fire drought and large stand-replacing burn patches. Glob Ecol Biogeogr 25:655–669
- Higgins SI, Cain ML (2002) Spatially realistic plant metapopulation models and the colonization-competition trade-off. J Ecol 90:616–626
- Higgins SI, Richardson DM (1998) Pine invasions in the southern hemisphere: modelling interactions between organism, environment and disturbance. Plant Ecol 135:79–93
- Higgins SI, Richardson DM (1999) Predicting plant migration rates in a changing world: the role of long-distance dispersal. Am Nat 153:464–475
- Higgins SI, Richardson DM, Cowling RM (1996) Modeling invasive plant spread: the role of plant-environment interactions and model structure. Ecol 77:2043–2054
- Holz A, Veblen TT (2011) Variability in the southern annular mode determines wildfire activity in Patagonia. Geophys Res Lett 38:L14710
- Howell CJ, McAlpine KG (2016) Native plant species richness in non-native *Pinus contorta* forest. NZ J Ecol 40:131–136
- Johnstone IM (1986) Plant invasion windows—a time-based classification of invasion potential. Biol Rev Camb Philos Soc 61:369–394
- Kemp KB, Higuera PE, Morgan P (2016) Fire legacies impact conifer regeneration across environmental gradients in the U.S. northern Rockies. Landsc Ecol 31:619–636
- Knapp AK, Anderson JE (1980) Effect of heat on germination of seeds from serotinous lodgepole pine cones. Am Midl Nat 104:370–372
- Langdon B (2011) Invasión de *Pinus contorta* Doug. ex Loud. en la Patagonia Chilena: patrones y mecanismos tras el proceso. Facultad de Ciencias Forestales. Universidad de Concepción, Concepción, Chile
- Langdon B, Pauchard A, Aguayo M (2010) *Pinus contorta* invasion in the Chilean Patagonia: local patterns in a global context. Biol Invasions 12:3961–3971
- Ledgard N (2001) The spread of lodgepole pine (*Pinus contorta*, Dougl.) in New Zealand. For Ecol Manag 141:43–57
- Ledgard NJ (2004) Wilding conifers—New Zealand history and research background. In: Hill RL, Zydenbos SM, Bezar CM (eds) Managing wilding conifers in New Zealand present and future. New Zealand Plant Proetction Society Inc, Christchurch
- Ledgard NJ, Paul TSH (2008) Vegetation successions over 30 years of high country grassland invasion by *Pinus contorta*. NZ J Plant Prot 61:98–104
- Lotan JE, Critchfield WB (1990) *Pinus contorta* Dougl. ex. Loud. lodgepole pine. In: Burns RM, Honkala BH (eds) Silvics of North America, Volume 1 Conifers. USDA Forest Service, Washington, DC, pp 302–315
- Mack MC, D'Antonio CM (1998) Impacts of biological invasions on disturbance regimes. Trends Ecol Evol 13:195–198

- Mermoz M, Kitzberger T, Veblen TT (2005) Landscape influences on occurrence and spread of wildfires in Patagonian forests and shrublands. Ecology 86:2705–2715
- Moritz MA, Parisien MA, Batllori E, Krawchuk MA, Van Dorn J, Ganz DJ, Hayhoe K (2012) Climate change and disruptions to global fire activity. Ecosphere 3:1–22
- Nathan R, Muller-Landau HC (2000) Spatial patterns of seed dispersal, their determinants and consequences for recruitment. Trends Ecol Evol 15:278–285
- Nuñez MA, Raffaele E (2007) Afforestation causes changes in post-fire regeneration in native shrubland communities of northwestern Patagonia, Argentina. J Veg Sci 18:827–834
- Pachepsky E, Levine JM (2011) Density dependence slows invader spread in fragmented landscapes. Am Nat 177:18–28
- Paritsis J, Holz A, Veblen TT, Kitzberger T (2013) Habitat distribution modeling reveals vegetation flammability and land use as drivers of wildfire in SW Patagonia. Ecosphere 4:1–20
- Paritsis J, Veblen TT, Holz A (2015) Positive fire feedbacks contribute to shifts from *Nothofagus pumilio* forests to fireprone shrublands in Patagonia. J Veg Sci 26:89–101
- Paritsis J, Landesmann JB, Kitzberger T, Tiribelli F, Sasal Y, Quintero C, Dimarco RD, Barrios-Garcia MN, Iglesias AL, Diez JP, Sarasola M, Nuñez MA (2018) Pine plantations and invasion alter fuel structure and potential fire behavior in a Patagonian forest-steppe ecotone. Forests 9:117
- Pauchard A, Garcia RA, Peña E, Gonzalez C, Cavieres LA, Bustamante RO (2008) Positive feedbacks between plant invasions and fire regimes: *Teline monspessulana* (L.) K. Koch (Fabaceae) in central Chile. Biol Invasions 10:547–553
- Pausas JG, Lloret F, Vila M (2006) Simulating the effects of different disturbance regimes on *Cortaderia selloana* invasion. Biol Cons 128:128–135
- Pawson SM, McCarthy JK, Ledgard NJ, Didham RK (2010) Density-dependent impacts of exotic conifer invasion on grassland invertebrate assemblages. J Appl Ecol 47:1053–1062
- Perry GLW, Wilmshurst JM, McGlone MS, McWethy DB, Whitlock C (2012) Explaining fire-driven landscape transformation during the Initial Burning Period of New Zealand's prehistory. Glob Change Biol 18:1609–1621
- Perry GLW, Wilmshurst JM, McGlone MS (2014) Ecology and long-term history of fire in New Zealand. NZ J Ecol 38:157–176
- Perry GLW, Wilmshurst JM, Ogden J, Enright NJ (2015) Exotic mammals and invasive plants alter fire-related thresholds in southern temperate forested landscapes. Ecosystems 18:1290–1305
- Pierce AD, Taylor AH (2011) Fire severity and seed source influence lodgepole pine (*Pinus contorta* var. murrayana) regeneration in the southern cascades, Lassen volcanic National Park, California. Landsc Ecol 26:225–237
- R Core Team (2017) R: a language and environment for statistical computing version 3.3.3. R Foundation for Statistical Computing, Vienna
- Raffaele E, Nuñez MA, Enestrom J, Blackhall M (2016) Fire as mediator of pine invasion: evidence from Patagonia, Argentina. Biol Invasions 18:597–601

- Richardson DM, Bond WJ (1991) Determinants of plant distribution—evidence from pine invasions. Am Nat 137:639–668
- Richardson DM, Cowling RM (1992) Why is mountain fynbos invasible and which species invade? In: van Wilgen BW, Richardson DM, Kruger FJ, van Hensbergen HJ (eds) Fire in South African mountain fynbos. Springer, Berlin, pp 161–181
- Richardson DM, Higgins SI (1998) Pines as invaders in the southern hemisphere. In: Richardson DM (ed) Ecology and biogeography of *Pinus*. Cambridge University Press, Cambridge, pp 450–473
- Richardson DM, Williams PA, Hobbs RJ (1994) Pine invasion in the Southern Hemisphere: determinants of spread and invadability. J Biogeogr 21:511–527
- Rossiter NA, Setterfield SA, Douglas MM, Hutley LB (2003) Testing the grass-fire cycle: alien grass invasion in the tropical savannas of northern Australia. Divers Distrib 9:169–176
- Shackelford N, Renton M, Perring MP, Hobbs RJ (2013) Modeling disturbance-based native invasive species control and its implications for management. Ecol Appl 23:1331–1344
- Sher AA, Hyatt LA (1999) The disturbed resource-flux invasion matrix: a new framework for patterns of plant invasion. Biol Invasions 1:107–114
- Shigesada N, Kawasaki K, Takeda Y (1995) Modeling stratified diffusion in biological invasions. Am Nat 146:229–251
- Simberloff D, Nuñez MA, Ledgard NJ, Pauchard A, Richardson DM, Sarasola M, Van Wilgen BW, Zalba SM, Zenni RD, Bustamante R, Peña E, Ziller SR (2010) Spread and impact of introduced conifers in South America: lessons from other southern hemisphere regions. Austral Ecol 35:489–504
- Stevens JT, Beckage B (2009) Fire feedbacks facilitate invasion of pine savannas by Brazilian pepper (*Schinus terebinthifolius*). New Phytol 184:365–375
- Taylor KT, Maxwell BD, Pauchard A, Nuñez MA, Peltzer DA, Terwei A, Rew LJ (2016a) Drivers of plant invasion vary globally: evidence from pine invasions within six ecoregions. Glob Ecol Biogeogr 25:96–106

- Taylor KT, Maxwell BD, Pauchard A, Nuñez MA, Rew LJ (2016b) Native versus non-native invasions: similarities and differences in the biodiversity impacts of *Pinus contorta* in introduced and native ranges. Divers Distrib 22:578–588
- Taylor KT, Maxwell BD, McWethy DB, Pauchard A, Nunez MA, Whitlock C (2017) *Pinus contorta* invasions increase wildfire fuel loads and may create a positive feedback with fire. Ecology 98:678–687
- Turner MG, Romme WH, Gardner RH, Hargrove WW (1997) Effects of fire size and pattern on early succession in Yellowstone National Park. Ecol Monogr 67:411–433
- van Wilgen BW, Richardson DM (1985) The effects of alien shrub invasions on vegetation structure and fire behavior in South African fynbos shrublands: a simulation study. J Appl Ecol 22:955–966
- Veblen TT, Kitzberger T, Raffaele E, Mermoz M, Conzalez ME, Sibold JS, Holz A (2008) The historical range of variability of fires in the Andean-Patagonian *Nothofagus* forest region. Int J Wildland Fire 17:724–741
- Veblen TT, Holz A, Paritsis J, Raffaele E, Kitzberger T, Blackhall M (2011) Adapting to global environmental change in Patagonia: What role for disturbance ecology? Austral Ecol 36:891–903
- Whitlock C, McWethy DB, Tepley AJ, Veblen TT, Holz A, McGlone MS, Perry GLW, Wilmshurst JM, Wood SW (2015) Past and present vulnerability of closed-canopy temperate forests to altered fire regimes: a comparison of the Pacific Northwest, New Zealand, and Patagonia. Bioscience 65:151–163
- Wilensky U (1999) NetLogo. http://ccl.northwestern.edu/ netlogo/. Center for Connected Learning and Computer-Based Modeling, Northwestern University, Evanston
- Zalba SM, Cuevas YA, Boo RM (2008) Invasion of *Pinus halepensis* Mill. following a wildfire in an Argentine grassland nature reserve. J Environ Manag 88:539–546

Publisher's Note Springer Nature remains neutral with regard to jurisdictional claims in published maps and institutional affiliations.